PRODUCT INFORMATION







INTERROLL 24VDC PRODUCTS

ROLLERDRIVES & DRIVECONTROL CARD



Product Features

- Wide speed range
- Multiple drive options
- Optional PVC or Polyurethane sleeving
- Safe low voltage

Product benefits

- Total cost of ownership
- Low energy consumption
- Installation time
- Maintenance free
- Return on investment

Technical Data

General technical data, RollerDrive EC100

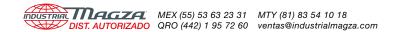
1.9"
22-28 VDC
0.6 A
1.8 A
4.1 A
18 W
46%
55 dB(A)
8.85"-12.64" (depending on application)

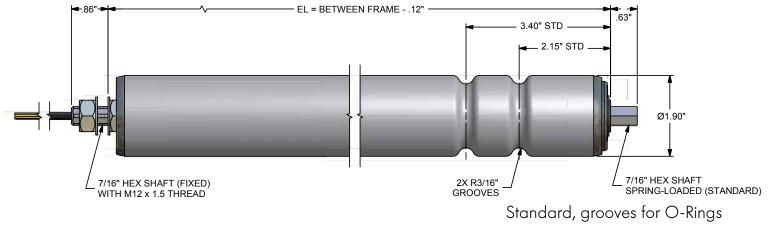
EC100 Roller Drive Performance

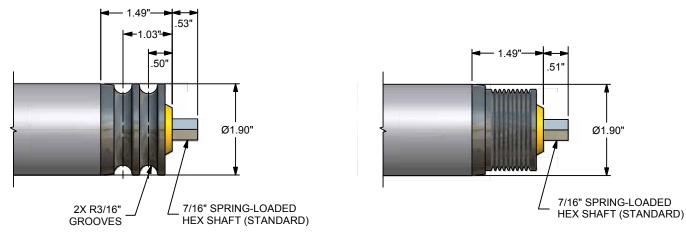
Gear Ratio	Speed Range	Nominal Torque	Peak Torque
	Ft/min	Inch-lb	Inch-lb
12:1	87-260	3.3	12.4
16:1	67-202	4.2	15.9
24:1	45-135	6.6	24.8
36:1	29-88	10.4	33.6
48:1	22-68	11.0	44.3
64:1	17-50	16.1	54
96:1	11-34	26.6	100



Dimensions





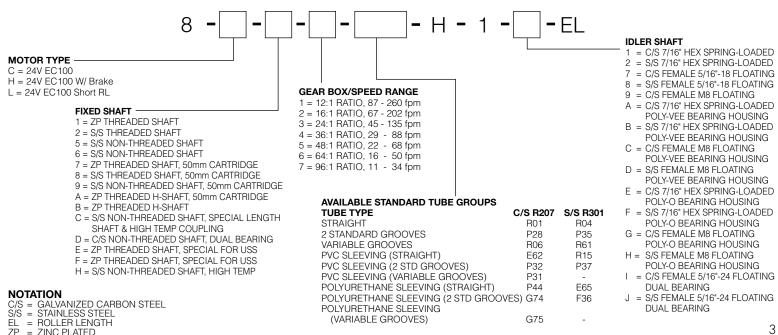


Poly-Vee bearing housing

How to order

Please create a reference number with the following configurator.

Poly-O bearing housing



INTERROLL EC110 24VDC ROLLERDRIVE



Product Features

- Wide speed range
- Multiple drive options
- Optional PVC or polyurethane sleeving
- Safe low voltage

Product benefits

- Total cost of ownership
- Low energy consumption
- Installation time
- Maintenance free
- Return on investment

Technical Data

General technical data

1.9" or 2.5"	
22-28 VDC	
0.6 A	
2.5 A	
4.1 A	
31 W	
52%	
55 dB(A)	
10.90"-15" (depending on application)	

EC110 Roller Drive Performance

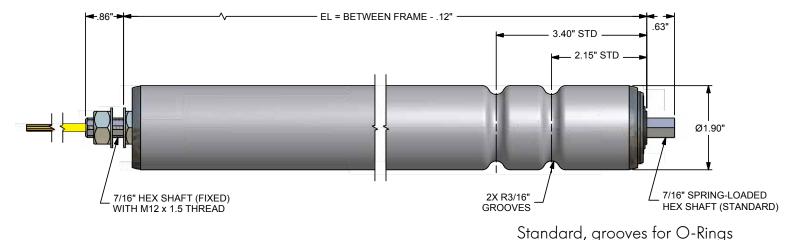
Gear Ratio	Speed Range	Nominal Torque	Peak Torque
	Ft/min	Inch-lb	Inch-lb
4:1	157-475	3.0	11.0
9:1	70-211	6.6	23.0
12:1	52-158	8.9	31.0
16:1	39-119	13.3	37.0
24:1	26-79	19.5	51.0
36:1	17-53	25.7	81.0
48:1	13-40	30.1	102.0
64:1	10-30	37.6	117.0

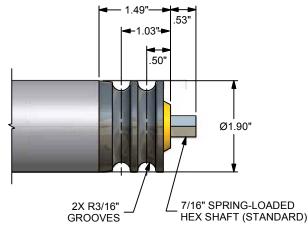






MEX (55) 53 63 23 31 MTY (81) 83 54 10 18 DIST, AUTORIZADO QRO (442) 1 95 72 60 ventas@industrialmagza.com





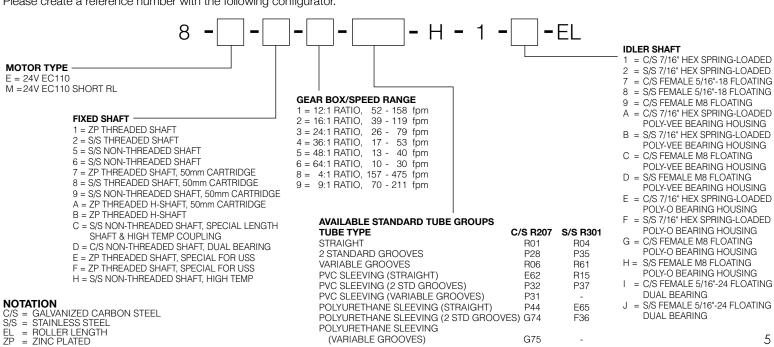
1.49" .51' Ø1.90" 7/16" SPRING-LOADED HEX SHAFT (STANDARD)

Poly-O bearing housing

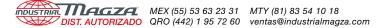
Poly-Vee bearing housing

How to order

Please create a reference number with the following configurator.



INTERROLL EC110/EC120 24VDC ROLLERDRIVE





- Heavy capacity for loads up to 2500 lb.
- Various sprocket options
- Safe low voltage

Product benefits

- Total cost of ownership
- Low energy consumption
- Installation time
- Maintenance free
- Return on investment

Technical Data

General technical data

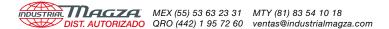
Diameter	2.5"
Nominal voltage	22-28 VDC
No load current	0.6 A
Max. continuous current	2.5 A
Max. start current	5.1 A
Mechanical performance	34 W
Drive efficiency	52%
Noise level	55 dB(A)
Minimum RL	14"

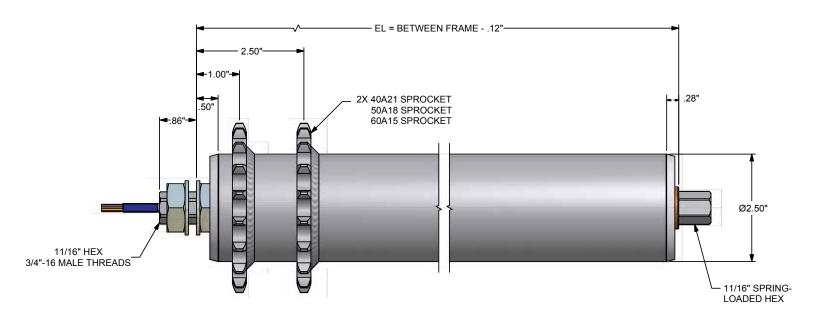
2.5" RollerDrive Performance

Gear Ratio	Speed Range	Nominal Torque	Peak Torque
	Ft/min	Inch-lb	Inch-lb
12:1 (EC110)	69-207	8.8	31.0
16:1 (EC110)	51-154	13.0	37.0
24:1 (EC110)	34-103	19.5	51.0
36:1 (EC110)	23-69	26.5	81.0
48:1 (EC110)	17-51	30.0	102.0
36:1 (EC120)	17-52	31.0	114.0
48:1 (EC120)	13-39	48.0	149.0
64:1 (EC120)	10-29	63.0	180.0
96:1 (EC120)	7-20	89.0	265.0



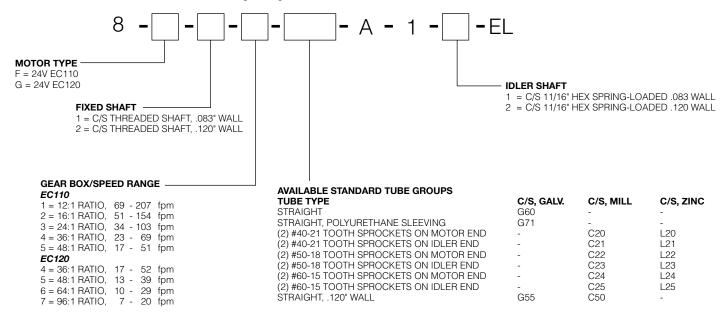
Dimensions





How to order

Please create a reference number with the following configurator.



INTERROLL DRIVECONTROL CARD



Product Features

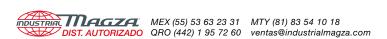
- One card controls EC100, EC110 and EC120 RollerDrives
- Standalone ZPA control, operates in both standard and enhanced singulation
- On board adjustable speed, acceleration and deceleration
- Interfacing I/O provided for controlling speed, starting, stopping, sensor monitoring and operational status
- Drop-in replacement for Interroll P/N 8996A, 8916, 8916A, 9000 and 9004 DriveControls

Product benefits

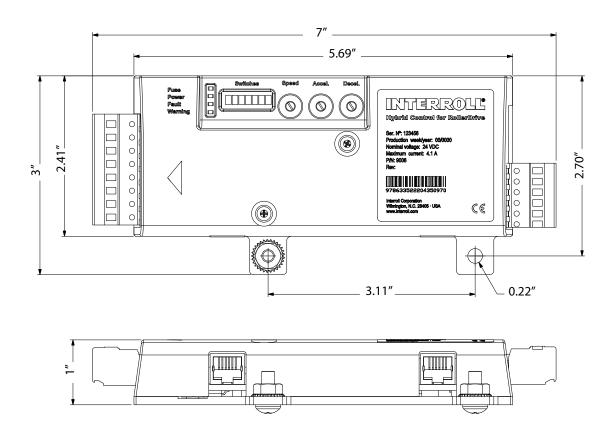
- Constant speed up to nominal load
- Eliminates the need for external controls in most cases
- Saves costs via rapid installation and easy configuration

Technical Data	
General technical data	
Rated voltage	24V DC
Voltage range	22-26 VDC
Permissible voltage undulation	<5%
	Recommended <1%
Max. continuous current	EC100: 1.8A
	EC110: 2.4A
	EC120: 2.5A
Max. start-up current	EC100: 4.1A
	EC110: 4.1A
	EC120: 5.1A
Fuse	5A Slow Blow
Ambient Conditions	
Ambient temperature in operation	32°-104°F
Ambient temperature during transport & storage	-4°-167°F
Max. air humidity	90% non-condensing

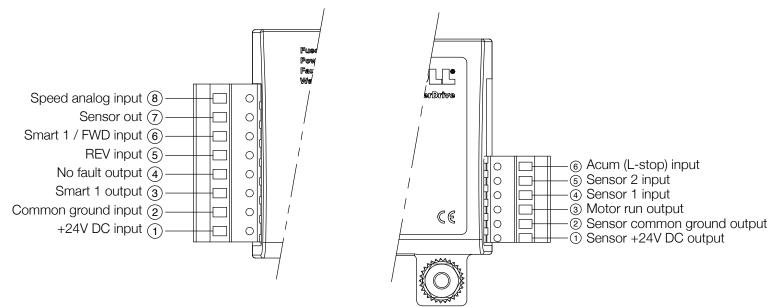
Dimensions







DriveControl configuation

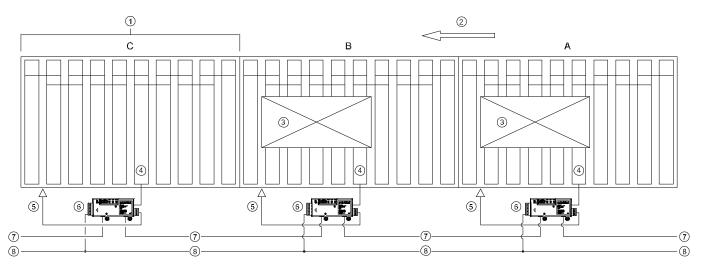


ZPA Technology

The DriveControl module provides zero pressure accumulation and other functionality to a conveyor system. Each DriveControl card operates a RollerDrive unit, which in turn drives idler rollers using O-rings, Poly-Vee serpentine belts, chain and sprockets or a full width conveying belt. The DriveControl, RollerDrive, and idler rollers with associated sensors and switches are assembled into a short conveyor section known as a zone.

Zero pressure accumulation occurs as zones hold packages until the next downstream zone clears its sensor. When accumulation occurs, a low signal is passed upstream until each consecutive zone is occupied. Packages never touch each other, and no line pressure occurs.

Principle of zones



Typical ZPA conveyor configuration

- (1) Zone
- (2) Direction of travel
- (3) Load
- (4) RollerDrive

- 5) Photoeve
- (6) DriveControl Card
- (7) Peer-to-peer communication cable
- (8) +24V DC/GND

Other application

Interroll RollerDrives and DriveControl cards may be used in a variety of applications. While possible applications are almost limitless, some include:

- 90° transfers
- CDLR conveyor
- Machinery
- Packaging equipment

ROLLERDRIVE OPTIONS AND ACCESSOR



MEX (55) 53 63 23 31 MTY (81) 83 54 10 18

DIST. AUTORIZADO QRO (442) 1 95 72 60 ventas@industrialmagza.com



Roller Sleeves

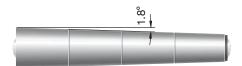
RollerDrives and idler roller tubes can be fitted with PVC or Polyurethane sleeves.

	PVC Sleeve	Polyurethane Sleeve
Color	Gray	Orange
Wall thickness (in)	0.08"	.125"
Outer diameter on Roller (in)	2.06"	2.15"
Hardness	63 shore	80 shore

Sleeves increase the RollerDrive's surface friction, allowing them to be used in incline or decline applications. Sleeves also reduce noise and provide a softer surface to help protect sensitive goods while being conveyed.

Curve Sleeves

Interroll tapered rollers are constructed by pressing tapered sleeves onto an ordinary RollerDrive or idler roller. Mounting holes must be located lower in the outer radius frame to compensate for the 1.8° pitch of the sleeves.

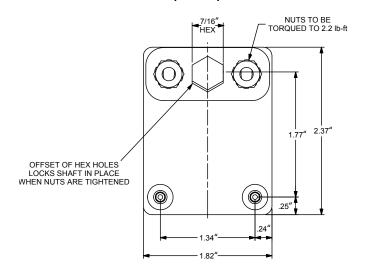


Anti-spin bracket

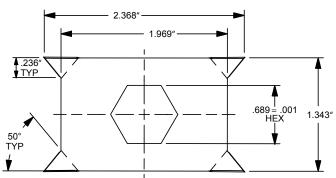
When you use a non-threaded hex shaft an anti-spin bracket is necessary. This prevents the RollerDrive from rotating in the conveyor frame. Anti-spin brackets are available in point up and flat up versions.

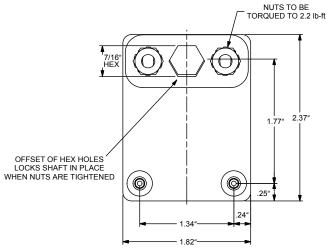
EC100/EC110 point up version dimensions

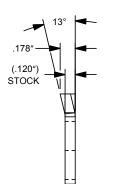
EC100/EC110 flat up version dimensions











The EC120 anti-spin bracket is available flat or points up.





DIST. AUTORIZADO QRO (442) 1 95 72 60 ventas@industrialmagza.com

Interroll is the most global provider of core products for material handling solutions. Headquartered in Sant'Antonino Switzerland, Interroll is present in more than 30 countries.

Additional sales contacts and addresses are available by visiting www.interroll.com

USA Manufacturing Center

Interroll Corporation 3000 Corporate Drive Wilmington, NC 28405 Telephone: 910-799-1100 us.sales@interroll.com

Interroll reserves the right to modify the technical characteristics of all its products at any time.

Technical information, dimensions, data and characteristics are provided for reference only.

All products designed and manufactured in the United States of America.